

## **SAW Duplexer**

Automotive telematics

Series/type: B4406

Ordering code: B39182B4406P810

Date: June 13, 2014

Version: 2.3

EPCOS AG is a TDK Group Company.

<sup>©</sup> EPCOS AG 2015. Reproduction, publication and dissemination of this publication, enclosures hereto and the information contained therein without EPCOS' prior express consent is prohibited.



B4406


SAW Duplexer 1747.5 / 1842.5 MHz

#### **Data sheet**



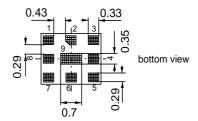
#### **Application**

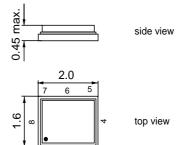
- Low-loss SAW duplexer for Band III systems
- Low insertion attenuation
- Low amplitude ripple
- Usable passband 75 MHz
- Single ended to balanced transformation in Antenna Rx path
- Impedance transformation 50Ω to 100Ω in Antenna Rx path
- high Tx Rx isolation



#### **Features**

- Package size 2.0 \* 1.6 mm<sup>2</sup>
- Package height max. 0.45 mm
- RoHS compatible
- Approx. weight 0.005 g
- Package for Surface Mount Technology (SMT)
- Ni terminals, Au-plated
- Electrostatic Sensitive Device (ESD)
- AEC-Q200 qualified component family (operable temperature range –40°C to +85°C)





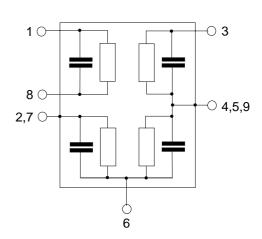
#### Pin configuration

■ 3 Tx input

■ 1,8 Rx output (balanced)

■ 6 Antenna

■ 2, 4, 5, 7, 9 To be grounded





B4406

**SAW Duplexer** 1747.5 / 1842.5 MHz

**Data sheet** 



#### **Characteristics**

Temperature range for specification:  $T = -30 \,^{\circ}\text{C} \text{ to } +85 \,^{\circ}\text{C}$ ANT terminating impedance:  $Z_{ANT} = 50 \Omega \parallel 3.9 nH$ 

 $Z_{RX} = 100 \Omega \text{ (balanced)} \parallel 12 \text{nH}$ Rx terminating impedance:

 $Z_{TX} = 50 \Omega$ Tx terminating impedance:

Center freque	ency	f <sub>C</sub>	_	4747 5	<b>.</b>	
Maximum ins				1747.5	_	MHz
	Maximum insertion attenuation					
	1714.00 1781.00 MHz		_	2.0	3.1	dB
	1710.00 1785.00 MHz		_	2.5	4.1	dB
Amplitude rip	pple per 5MHz channel	Δα				
	1710.00 1785.00 MHz		_	0.6	1.4	dB
VSWR						
Tx port	1710.00 1785.00 MHz		_	1.5	2.0	
ANT port	1710.00 1785.00 MHz		_	1.5	2.0	
Attenuation		α				
	100.00 1565.42 MHz		30	33	_	dB
	1565.42 1573.38 MHz		40	46	_	dB
	1573.38 1577.46 MHz		42	47	_	dB
	1577.46 1585.42 MHz		40	44	_	dB
	1597.55 1605.88 MHz		35	39	_	dB
	1605.88 1680.00 MHz		20	30	_	dB
	1805.00 1880.00 MHz		43	46	_	dB
	1920.00 1980.00 MHz		20	30	_	dB
	2110.00 2170.00 MHz		27	40	_	dB
	2400.00 2500.00 MHz		30	34	_	dB
	2620.00 2690.00 MHz		27	31	_	dB



B4406

SAW Duplexer 1747.5 / 1842.5 MHz

**Data sheet** 

SMD

#### **Characteristics**

Temperature range for specification: T = -30 °C to +85 °C ANT terminating impedance:  $Z_{ANT} = 50 \Omega \parallel 3.9 \text{nH}$ 

Rx terminating impedance:  $Z_{RX} = 100 \Omega \text{ (balanced)} || 12nH$ 

Tx terminating impedance:  $Z_{TX} = 50 \Omega$ 

Characterist	tics ANT-Rx		min.	typ. @ 25°C	max.	
Center frequ	iency	f <sub>C</sub>	_	1842.5	_	MHz
Maximum insertion attenuation 1805.00 1880.00 MHz		$lpha_{\sf max}$	_	3.2	4.4	dB
Amplitude r	ipple per 5MHz channel 1805.00 1880.00 MHz	Δα	_	0.7	1.8	dB
Common mo	ode rejection ratio 1805.00 1880.00 MHz		201)	25	_	dB
VSWR Rx port ANT port	1805.00 1880.00 MHz 1805.00 1880.00 MHz		_ _ _	1.6 1.6	2.0 2.0	
Attenuation	100.00 1710.00 MHz 1710.00 1785.00 MHz 1965.00 2690.00 MHz	α	35 43 30	55 50 52	_ _ _	dB dB

<sup>1)</sup> A combination of 10° phase balance and 1 dB amplitude balance corresponds to 19.6 dB CMRR



1747.5 / 1842.5 MHz

**SAW Components** 

B4406

SAW Duplexer

**Data sheet** 

 $\leq$ MD

#### **Characteristics**

Temperature range for specification: T = -30 °C to +85 °C ANT terminating impedance:  $Z_{ANT} = 50 \Omega \parallel 3.9 \text{nH}$ 

Rx terminating impedance:  $Z_{RX} = 100 \Omega \text{ (balanced)} || 12nH$ 

Tx terminating impedance:  $Z_{TX} = 50 \Omega$ 

Characteristics Tx-Rx	min.	typ. @ 25°C	max.	
Differential Mode Isolation α				
1710.00 1785.00 MHz	50	55	_	dB
1805.00 1880.00 MHz	50	53	_	dB
Common Mode Isolation				
1710.00 1785.00 MHz	50	55	_	dB

## **Maximum ratings**

Operable temperature range	T	-40/+85	°C		
Storage temperature range	$T_{stg}$	-40/+85	°C		
DC voltage	$V_{DC}$	0	V		
Input Power at 1710.0 1785.0 MHz elsewhere	P <sub>IN</sub>	29 10	dBm dBm	}	continuous wave $T = 55 ^{\circ}$ C, 5000 h



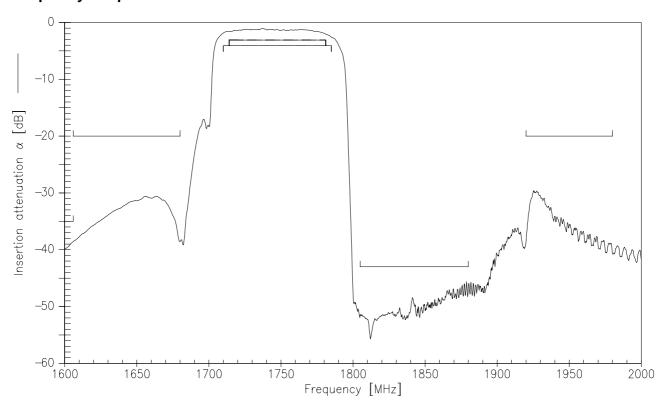
SAW Components

SAW Duplexer

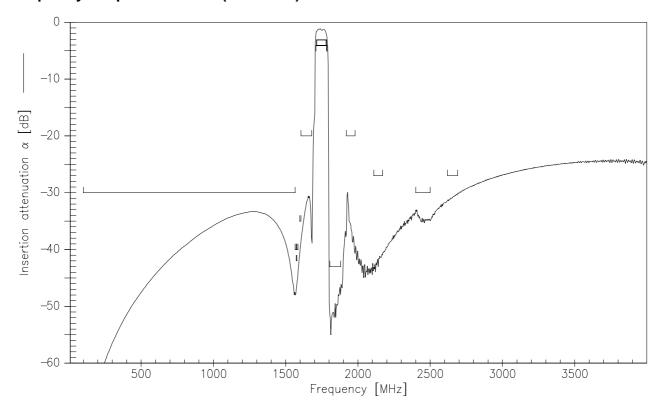
1747.5 / 1842.5 MHz

Data sheet

## Frequency Response Tx-ANT



## Frequency Response Tx-ANT (wideband)





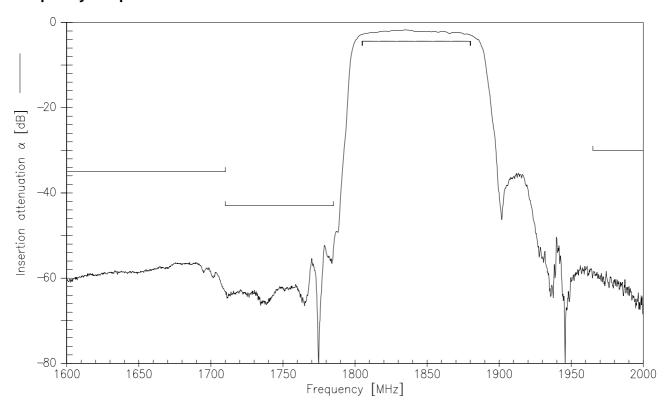
SAW Components

SAW Duplexer

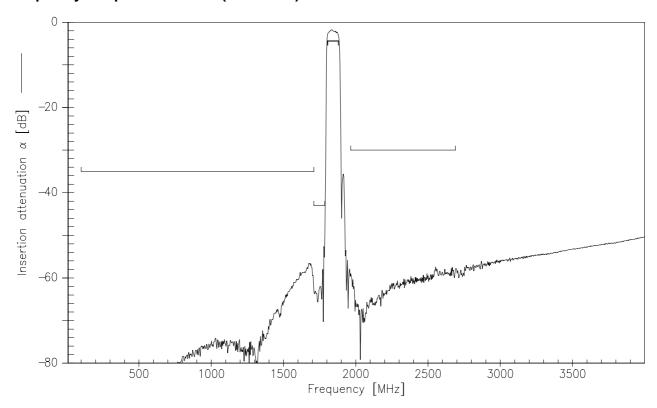
1747.5 / 1842.5 MHz

Data sheet

## Frequency Response Rx-ANT



## Frequency Response Rx-ANT (wideband)

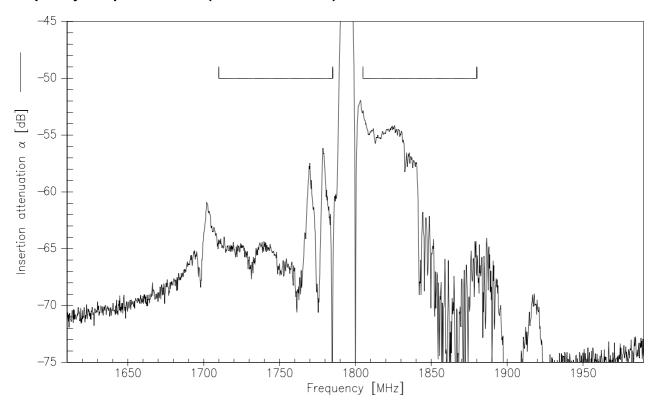




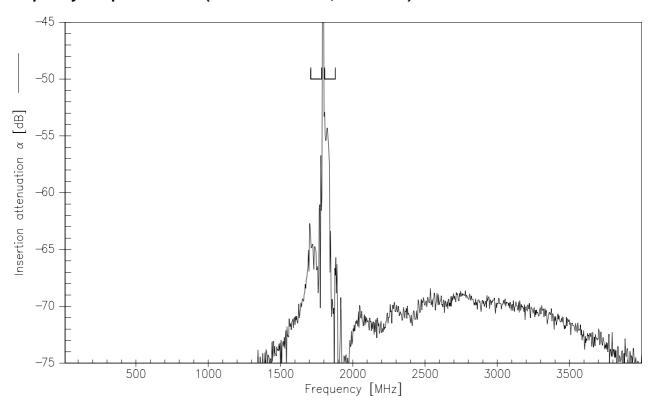
SAW Duplexer 1747.5 / 1842.5 MHz



## Frequency Response Tx-Rx (differential mode)



## Frequency Response Tx-Rx (differential mode, wideband)



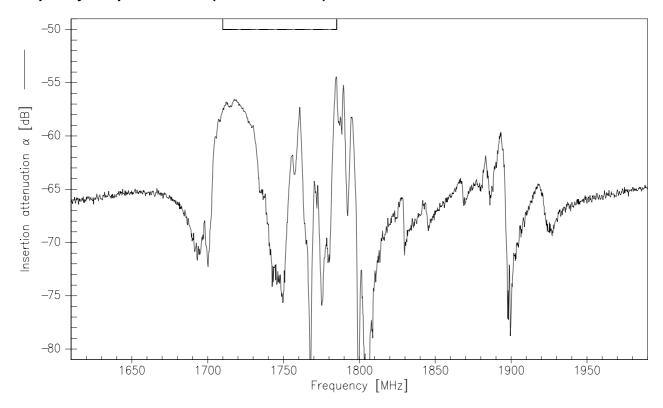


SAW Components B4406
SAW Duplexer 1747.5 / 1842.5 MHz

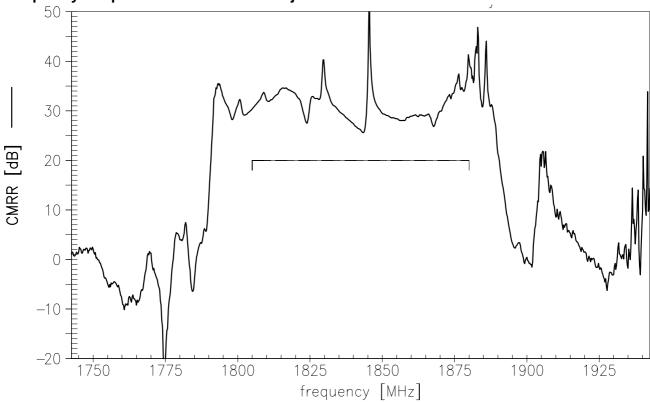
Data sheet



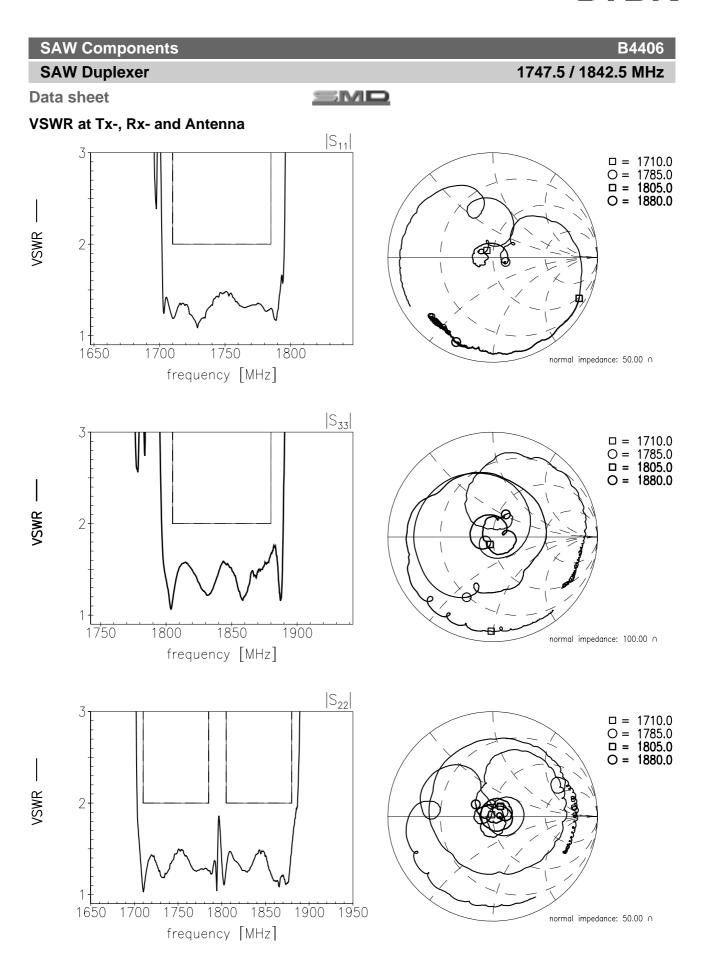
## Frequency Response Tx-Rx (common mode)



## Frequency Response Common Mode Rejection Ratio









SAW Components	B4406
SAW Duplexer	1747.5 / 1842.5 MHz

**Data sheet** 



#### References

Туре	B4406				
Ordering code	B39182B4406P810				
Marking and Package	C61157-A8-A64				
Packaging	F61074-V8247-Z000				
Date Codes	L_1126				
S-Parameters	B4406_NB_UN.s4p, B4406_WB_UN.s4p See file header for pin/port assignment table.				
Soldering profile	S_6001				
RoHS compatible	RoHS-compatible means that products are compatible with the requirements according to Art. 4 (substance restrictions) of Directive 2011/65/EU of the European Parliament and of the Council of June 8 <sup>th</sup> , 2011, on the restriction of the use of certain hazardous substances in electrical and electronic equipment ("Directive") with due regard to the application of exemptions as per Annex III of the Directive in certain cases.				
Moldability	Before using in overmolding environment, please contact your EPCOS sales office.				
Matching coils	See Inductor pdf-catalog <a href="http://www.tdk.co.jp/tefe02/coil.htm#aname1">http://www.tdk.co.jp/tefe02/coil.htm#aname1</a> and Data Library for circuit simulation <a href="http://www.tdk.co.jp/etvcl/index.htm">http://www.tdk.co.jp/etvcl/index.htm</a>				

For further information please contact your local EPCOS sales office or visit our webpage at  $\underline{www.epcos.com}$ .

Published by EPCOS AG Systems, Acoustics, Waves Business Group P.O. Box 80 17 09, 81617 Munich, GERMANY

© EPCOS AG 2014. This brochure replaces the previous edition.

For questions on technology, prices and delivery please contact the Sales Offices of EPCOS AG or the international Representatives.

Due to technical requirements components may contain dangerous substances. For information on the type in question please also contact one of our Sales Offices.

#### Important notes

The following applies to all products named in this publication:

- Some parts of this publication contain statements about the suitability of our products for certain areas of application. These statements are based on our knowledge of typical requirements that are often placed on our products in the areas of application concerned. We nevertheless expressly point out that such statements cannot be regarded as binding statements about the suitability of our products for a particular customer application. As a rule, EPCOS is either unfamiliar with individual customer applications or less familiar with them than the customers themselves. For these reasons, it is always ultimately incumbent on the customer to check and decide whether an EPCOS product with the properties described in the product specification is suitable for use in a particular customer application.
- 2. We also point out that in individual cases, a malfunction of electronic components or failure before the end of their usual service life cannot be completely ruled out in the current state of the art, even if they are operated as specified. In customer applications requiring a very high level of operational safety and especially in customer applications in which the malfunction or failure of an electronic component could endanger human life or health (e.g. in accident prevention or life-saving systems), it must therefore be ensured by means of suitable design of the customer application or other action taken by the customer (e.g. installation of protective circuitry or redundancy) that no injury or damage is sustained by third parties in the event of malfunction or failure of an electronic component.
- 3. The warnings, cautions and product-specific notes must be observed.
- 4. In order to satisfy certain technical requirements, some of the products described in this publication may contain substances subject to restrictions in certain jurisdictions (e.g. because they are classed as hazardous). Useful information on this will be found in our Material Data Sheets on the Internet (www.epcos.com/material). Should you have any more detailed questions, please contact our sales offices.
- 5. We constantly strive to improve our products. Consequently, the products described in this publication may change from time to time. The same is true of the corresponding product specifications. Please check therefore to what extent product descriptions and specifications contained in this publication are still applicable before or when you place an order. We also reserve the right to discontinue production and delivery of products. Consequently, we cannot guarantee that all products named in this publication will always be available. The aforementioned does not apply in the case of individual agreements deviating from the foregoing for customer-specific products.
- 6. Unless otherwise agreed in individual contracts, all orders are subject to the current version of the "General Terms of Delivery for Products and Services in the Electrical Industry" published by the German Electrical and Electronics Industry Association (ZVEI).
- 7. The trade names EPCOS, BAOKE, Alu-X, CeraDiode, CeraLink, CeraPlas, CSMP, CSSP, CTVS, DeltaCap, DigiSiMic, DSSP, FilterCap, FormFit, MiniBlue, MiniCell, MKD, MKK, MLSC, MotorCap, PCC, PhaseCap, PhaseCube, PhaseMod, PhiCap, SIFERRIT, SIFI, SIKOREL, SilverCap, SIMDAD, SiMic, SIMID, SineFormer, SIOV, SIP5D, SIP5K, TFAP, ThermoFuse, WindCap are trademarks registered or pending in Europe and in other countries. Further information will be found on the Internet at www.epcos.com/trademarks.